Cycling & Rulebook

Kanagawa Bicycle
Ordinance

Get bicycle liability insurance!

the revised Road Traffic Law From April 1, 2023

Endeavor to wear a helmet!

Five Rules for Riding a Bicycle Safely

 In principle, cycle on the left side of the road Sidewalks are to be used as an exception and you must give way to pedestrians In Japan, cyclists travel on the left Check it is safe by looking right first

- 2. At crossings, make sure to obey the traffic lights, come to a complete stop, and check it is safe
- 3. Use a light when cycling at night time
- 4. No drunk cycling
- 5. Wear a helmet

From April 1, 2023, all cyclists are required to make an effort to wear a helmet



Kanagawa Prefecture's PR mascot: Kanagawa Kintaro

Kanagawa Prefectural Government & Kanagawa Prefecture Police Force

Kanagawa Bicycle Ordinance

Background to Establishment of Ordinance and Its Three Pillars

In Kanagawa Prefecture, due to factors such as the increase in the number and severity of traffic accidents involving pedestrians caused by cyclists and cases of large damage pay-outs to victims of cycling accidents all over Japan, to realize a community where pedestrians, cyclists, and automobile drivers can travel safely and live with peace of mind, Kanagawa Prefecture is taking the following efforts to quickly provide relief to victims, reduce the financial burden on perpetrators, and ensure safe cycling: (1) Making it an obligation to have bicycle liability insurance, (2) carrying out initiatives to ensure safe cycling, and (3) establishing/enforcing an ordinance centered on the implementation of traffic safety education.

For details

Kanagawa Bicycle Ordinance Search Q

1. Cyclists must have bicycle liability insurance

[Enforced in October 2019]

Case study of large damage pay-outs for bicycle accidents

About ¥95 million

An elementary school student crashed head into a female pedestrian while cycling home. The woman lost consciousness as a result of a skull fracture, etc., and the elementary school student's mother, who was liable as the child's guardian, was ordered to pay damages.

Q1

Who must have bicycle liability insurance?

In addition to adult cyclists, those who must also have bicycle liability insurance are guardians in the case of child cyclists, and business operators and bicycle rental business operators in the case of commercial-use bicycles.

Q2

What is obligatory bicycle liability insurance?

In the Kanagawa Bicycle Ordinance, bicycle liability insurance is defined as "Insurance or mutual aid that can compensate for damage in the event that you inflict fatal or bodily harm on someone else due to an accident caused by the use of a bicycle." It is not insurance to cover your own life or health. E.g. Cycling insurance, automobile insurance and fire insurance policy, PTA insurance and group insurance in each line of work, TS Mark insurance, etc.

■ Types of bicycle insurance, etc.

Covers	Other People		Yourself
Туре	Life and health	Property (objects)	Life and health
Personal liability insurance	0	0	×
Accident insurance	×	×	0

There are various types of insurance. You may even have insurance without realizing it. Check ASAP with the "Sheet to Check If You Have Bicycle Liability Insurance" on the back cover!



Where can I get bicycle liability insurance?

For personal liability insurance and mutual aid, inquire at an insurance agency, and for TS Mark insurance, inquire at a bicycle safety maintenance shop.

*TS Mark insurance

Insurance granted to bicycles that are confirmed to be safe by a bicycle safety maintenance mechanic after being subject to a paid inspection or maintenance.

Do cyclists traveling from outside Kanagawa Prefecture also need to have insurance? What about rental bicycles?

The Kanagawa Bicycle Ordinance applies to all cyclists when cycling in Kanagawa Prefecture. You need to have insurance. The same goes for rental bicycles.

2. Efforts to ensure safe cycling

[Enforced in April 2019]

(1) Install reflectors on your bicycle



(2) Take crime-prevention measures such as using a lock



(3) Inspect and maintain



3. Implementation of traffic safety education

[Enforced in April 2019]

- The wearing of helmets and so on by infants, children, and the elderly
- Traffic safety education at schools and in the home



Enforcement Bylaws of the Road Traffic Law in

[Violations result in a maximum fine of ¥50,000]

Do not use your smartphone or cell phone





Do not wear earphones



Do not cycle while holding an umbrella



Five Rules for Riding a Bicycle Safely

- 1. In principle, cycle on the left side of the road. Sidewalks are to be used as an exception and you must give way to pedestrians.
 - (1) In principle, cycle on the left side of the road

[Penalty: A maximum of 3 months imprisonment or a maximum fine of ¥50,000]

Bicycles are a mode of transport, just like a car. On roads that are separate from sidewalks, cyclists must, in principle, cycle on the road. If there are bicycle lanes or traffic lanes exclusive to standard bicycles, cyclists must use them.

(2) Sidewalks are to be used as an exception and you must give way to pedestrians (if you can travel on the sidewalk)

[Penalty: A maximum fine of ¥20,000 or a petty fine]

Only when cyclists can travel slowly (a speed at which they can stop immediately) on the part of the sidewalk near the road. If a cyclist gets in the way of a pedestrian, the cyclist must come to a complete stop and give way to the pedestrian.



- (1) If there are road signs, etc. on the right.
- (2) If children under the age of 13, seniors 70 years old or over, or people with disabilities are driving.
- (3) If it is difficult to cycle on the left side of the road and deemed unavoidable to ensure safety.
- Traveling on roadside lanes

[Penalty: A maximum of 3 months imprisonment or a maximum fine of ¥50,000]

Cyclists can cycle only in roadside lanes established on the left side of the road. Cyclists cannot travel on pedestrian-only roadside lanes.







- 2. At crossings, make sure to obey the traffic lights, come to a complete stop, and check it is safe
 - (1) Obey the traffic lights and check it is safe

[Penalties: A maximum of 3 months imprisonment or a maximum fine of ¥50.000]



If there are traffic lights for pedestrians and cyclists only or if cycling on a pedestrian crossing, obey the pedestrian lights.

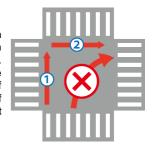


Signal lights to be obeyed by cyclists

- Cycling on the road: traffic lights
- Designated lanes for bicycles or when pushing your bicycle across a pedestrian crossing: pedestrian lights
- Locations with pedestrian-and-cyclist-only lights: pedestrian-and-cyclist-only lights

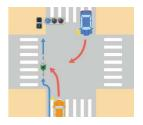
♦ When turning right, always perform a hook turn

When turning right at an intersection with lights, perform a hook turn (right figure: ① proceed to the other side of the intersection at the green light and turn right, then ② proceed when the light in front turns green). Cyclists cannot turn right at the light of the right-turn arrow. If there are designated lanes for bicycles, cyclists must use them. In the case of pedestrian crossings, if there is a possibility of getting in the way of crossing pedestrians, cyclists must get off their bicycle and push it across the crossing.



Properly check it is safe even at green lights!

At intersections, even if the light is green, be cautious of vehicles turning left or right. You need to be careful of vehicle blind spots.



(2) Come to a complete stop and check it is safe

[Penalty: A maximum of 3 months imprisonment or a maximum fine of ¥50,000]

Crossings with road signs/markings

Cyclists must obey road signs and markings too.



Crossings with no road signs/markings

When reaching an intersection during cycling in the opposite direction on a one-way road, when at an intersection with poor visibility, or when exiting a narrow road into a wide road, come to a complete stop and check it is safe.



3. Use a light when cycling at night time

[Penalty: A maximum fine of ¥50,000]

4. No drunk cycling

[Penalty: A maximum of 5 years imprisonment or a maximum fine of ¥1,000,000]

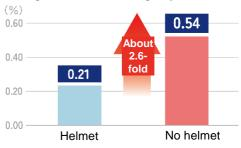
This applies to all cyclists!

5. Wear a helmet

About 60% of cyclists who are killed die as a result of a head injury. Since April 1, 2023, all cyclists must wear a helmet (best-effort obligation).



Comparison of fatality rate by helmet or no helmet (2022) According to National Police Agency materials



^{*}The fatality rate is the percentage of casualties who are killed.

Understand Safety and Ride Safely!

Power-assisted bicycles

- Be careful of sudden acceleration and your traveling speed!
- Pedaling while standing up is dangerous!
- Placing both feet on the ground and holding the brake firmly are basic principles when waiting for lights to change, etc.



Parent and child bicycles

- You can ride with up to 2 infants under elementary school age
- Be careful of accidents caused by the bicycle tipping over when stationary. Keep your hands on the bicycle at all times when a child is seated on the bicycle.
- Seat the smallest child on the front seat and the largest child on the rear seat. Order when placing children on the bicycle: place from rear seat to front seat / Order when taking children off the bicycle: front seat to rear seat

Correct way to ride (example)

Dangerous way to ride (example)









Signs and Markings for Cyclists (From July 1, 2023)



Road closed

Road closed to vehicles



Road closed to vehicles (combination)



No entry for vehicles Roads that cyclists can cycle on



Road closed to specified small Locations where cyclists must come to motorized bicycles and bicycles



a complete stop

Roads that cyclists cannot cycle on



Motor vehicles only



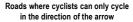
Pedestrians and so forth only



Specified small motorized bicycles and bicycles only



Standard bicycles and pedestrians and so forth only





One way for bicvcles



One way for specified small motorized bicycles and bicycles

Locations where cyclists must slow down



Sidewalks that exceptional specified small motorized bicycles can travel on



Sidewalks that exceptional specified small motorized bicycles and standard bicycles can travel on



The part of sidewalks for exceptional specified small motorized bicycles and standard bicycles to travel on

must cycle in



Traffic lanes exclusive to standard bicycles

Lane in which standard bicycles Marking that indicates an intersection where cyclists cannot enter



Prohibits standard bicycles from entering the intersection

Specified Small Motorized Bicycles (also known as electric scooters, etc.)

Electric scooters (specified small motorized bicycles) are a new category of vehicle. If an electric scooter does not comply with the criteria, it will be deemed a motorcycle or the like and the rules of specified small motorized bicycles will not apply. The road rules for electric scooters are similar to that of a standard bicycle, but there are differences, so make sure to check the rules first before properly riding an electric scooter.

Front light Main equipment Indicator Front-andrear-wheel light Maximum speed indicator light Number plate Rear reflector

Main traffic rules

 The locations in which you can travel differ according to the driving mode. On sidewalks, you must give way to pedestrians. Vehicles that do not meet the exceptional specified small motorized bicycle criteria are not allowed to travel on sidewalks.

	Road mode	Sidewalk mode
Road	0	
Sidewalk	×	*
Roadside lanes	×	*
Bicycle paths or traffic lanes exclusive to standard bicycles	0	

motorized bicycles motorized bicycles (sidewalk mode) (road mode) 60 cm or less (width) \times 190 cm or Size less (length) 0.60 kW or less Rated output 6 km/h or less 20 km/h or less Maximum speed (lights green) (flashes green) Number plate Required Mandatory vehicle Required liability insurance Not required (individuals younger than Driving license 16 years old are not allowed to drive) Helmet Best-effort obligation

Specified small

*Excluding cases where standard bicycles are not allowed

Performance confirmation sticker





Exceptional specified small

- At intersections with traffic lights, perform a hook turn. In principle, the lights that you must obey are the traffic lights. → P7
- 3. Always follow the stop sign and check it is safe all around you. \rightarrow P8
- 4. Try to wear a helmet in the unlikely event that an accident occurs. $\rightarrow p_9$
- 5. Individuals who violate the Road Traffic Law are required to pay violation fines, and those who repeatedly commit dangerous acts are ordered to take the Specified Small Motorized Bicycle Driver Course.











Sheet to Check If You Have Bicycle Liability Insurance

Are you covered by an insurance policy (bicycle liability insurance, etc.) that can compensate for damage in the event that you inflict fatal or bodily harm on someone else in an accident when riding a bicycle? *TS Mark insurance also applies I don't know Do you have either automobile insurance, accident insurance, or fire insurance? I don't know Are you covered by mutual aid or any group insurance (e.g. insurance obtained through your workplace or school parent-teacher Yes Yes

> Does your insurance provide compensation corresponding to bicycle liability insurance as basic compensation or a policy? *The name of the policy differs according to the insurance company, such as

I don't know

I don't know

"policy for accidents in daily life activities"

You already have bicycle liability insurance.

*If your insurance does not provide the corresponding compensation, you will need to get bicycle liability insurance.

You need to get bicycle liability insurance.

No

Types of liability insurance for daily life activities

association)?

Bicycle insurance

Automobile insurance policy Fire insurance policy

No

Accident insurance policy Organization insurance such as for companies

Parent-teachers association insurance

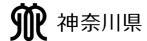
Mutual aid



Credit card insurance

■ Types of commercial liability insurance (for business operators)

- Premises liability insurance: insurance for accidents during business activities
- TS Mark insurance: insurance covering the body of the bicycle



Inquiries: Secure Community and Traffic Safety Division, Kanagawa Prefectural Government Tel: 045-210-3552